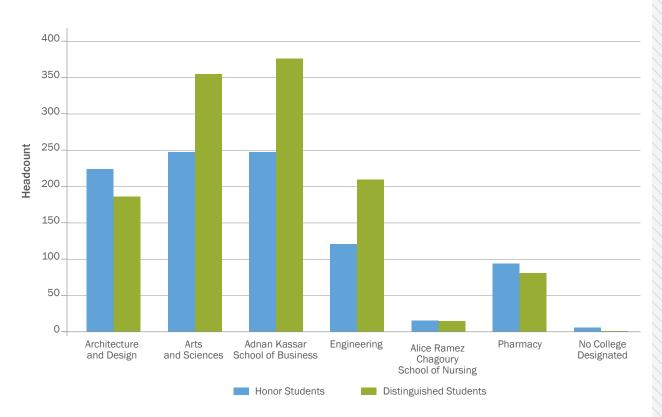


## HONOR AND DISTINGUISHED UNDERGRADUATE STUDENTS FALL 2014

	Undergraduate			Distinguished Students	
	Enrolled Students	Number of Students	% of Enrolled Students	Number of Students	% of Enrolled Students
Architecture and Design	1,122	224	20%	186	17%
Arts and Sciences	2,137	246	12%	355	17%
Adnan Kassar School of Business	2,270	246	11%	375	17%
Engineering	1,300	119	9%	208	16%
Alice Ramez Chagoury School of Nursing	95	15	16%	15	16%
Pharmacy	422	93	22%	79	19%
No College Designated	117	4	3%	-	-
Total	7,463	947	13%	1,218	16%

#### HONOR AND DISTINGUISHED UNDERGRADUATE STUDENTS

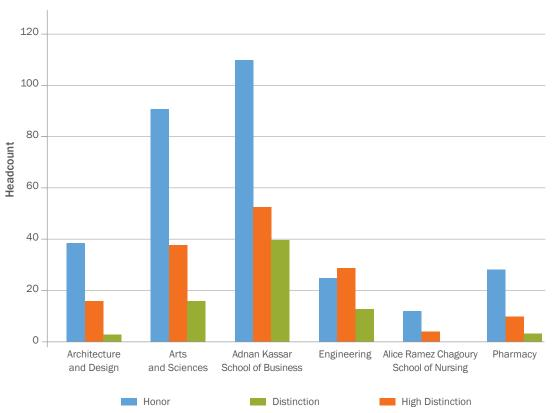


# HONOR, DISTINCTION AND HIGH DISTINCTION GRADUATING STUDENTS | ACADEMIC YEAR 2014-2015\*

		Honor		Distinction		High Distinction	
	Graduating Students	Number of Students	% of Graduating Students	Number of Students	% of Graduating Students	Number of Students	% of Graduating Students
Architecture & Design	240	39	16%	16	7%	3	1%
Arts & Sciences	466	91	20%	38	8%	16	3%
Adnan Kassar School of Business	754	110	15%	53	7%	40	5%
Engineering	188	25	13%	29	15%	13	7%
Alice Ramez Chagoury School of Nursing	22	12	55%	4	18%	-	-
Pharmacy	73	29	40%	10	14%	3	4%
Total	1,743	306	18%	150	9%	75	4%

<sup>\*</sup> Includes only undergraduate students.

### HONOR, DISTINCTION AND HIGH DISTINCTION GRADUATING STUDENTS

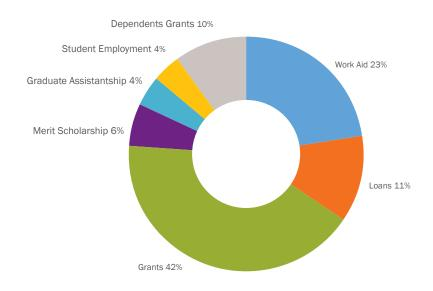


## STUDENT FINANCIAL AID PROGRAM ACADEMIC YEAR 2014-2015

Туре	Number of Awards	Amount in \$
Work Aid	2,141	4,495,890
Loans	1,158	1,293,342
Grants	2,956	13,632,291
Merit Scholarship	76	1,389,025
Graduate Assistantship	215	967,205
Student Employment	581	852,107
Dependents Grants	112	2,334,000
Total	7,239	24,963,860

<sup>\*</sup> Duplicates occur at the level of number of awards as a student may benefit from more than one type of financial aid.

#### STUDENT FINANCIAL AID PROGRAM



### **SCHOLARSHIPS | ACADEMIC YEAR 2014-2015**

Scholarship Type	Number of Students Receiving Scholarship
Athletic Scholarship	77
Entrance Scholarship	320
Honor Scholarship	582
Merit Scholarship	76

## **TUITION AND FEES ACADEMIC YEAR 2015-2016**

The average undergraduate tuition for the academic year 2015-2016 is \$15,200 per year and the average graduate tuition is \$12,773 per year. Annual tuition fees for doctoral/professional practice programs amount to \$28,704 for students in the School of Medicine and \$22,470 FOR Pharm.D. students. Tuition varies depending on the degree program.

PROGRAM	UNDERGRADUATE Per Term Rate (*)	Per Credit Rate
SCHOOL OF ARCHITECTURE & DESIGN		
Undergraduate Program		
Architecture	\$8,674	\$725
Fashion Design	\$8,674	\$725
Fine Arts	\$7,315	\$609
Graphic Design	\$8,360	\$693
Interior Architecture	\$8,674	\$725
Interior Architecture - Final Year	\$8,674	\$725
Interior Design	\$8,360	\$693
Graduate Program (**)		
M.A. in Islamic Art and Architecture		\$762
SCHOOL OF ARTS AND SCIENCES Undergraduate programs		
	¢c 740	<b>\$</b> ECO
Intensive English Freshman	\$6,749 \$7,158	\$562 \$595
Undecided	\$7,847	\$650
Arts	Ψ1,041	φ030
Arabic Language and Literature	\$7,158	<u> </u>
Bridge - Arts	\$7,158	\$595
Communication Arts	\$7,847	\$650
Education	\$7,158	\$595
English	\$7,158	\$595
History	\$7,158	\$595
Liberal Arts	\$7,158	\$595
Philosophy	\$7,158	\$595
Political Science	\$7,158	\$595
Psychology	\$7,158	\$595
Social Work	\$7,158	\$595
Teaching Diploma	\$7,158	\$595
Translation	\$7,158	\$595
Sciences		
Bioinformatics	\$7,847	\$650

Biology	\$7,847	\$650
Bridge - Sciences	\$7,847	\$650
Chemistry	\$7,847	\$650
Computer Science	\$7,847	\$650
Dietetics Internship	-	\$650
General Science	\$7,847	\$650
Math	\$7,847	\$650
Math Education	\$7,847	\$650
Nutrition	\$7,847	\$650
Nutrition and Dietetics (Coordinated Program)	\$7,847	\$650
RCD	\$7,847	\$650
Science Education	\$7,847	\$650
External Degree Program		
Excelsior College Degree	\$7,847	\$650
Graduate programs (**)		
Arts		
Comparative Literature	-	\$667
Education	-	\$667
International Affairs	-	\$667
Migration Studies	-	\$667
Women and Gender Studies	-	\$667
Sciences		
Molecular Biology	-	\$683
Computer Science	-	\$683
Nutrition	-	\$683
ADNAN KASSAR SCHOOL OF BUSINESS		
Undergraduate Program	\$8,340	\$686
Bridge program -SOB	\$8,340	\$686
Graduate Program (**)		
EMEA - Economics	-	\$735
Executive Master of Business Administration (**)	-	\$751
LL.M. in Business Law		\$735
M.A. in Applied Economics		\$735
Master of Business Administration (M.B.A.)		\$735
Interdisciplinary		
Executive M.A. in Actuarial Science	-	\$735

Undergraduate Program		
Civil Engineering	\$8,569	\$714
Computer Engineering	\$8,569	\$714
Industrial Engineering	\$8,569	\$714
Electrical Engineering	\$8,569	\$714
Mechanical Engineering	\$8,569	\$714
Petroleum Engineering	\$8,569	\$714
Graduate Program (**)		
Civil and Environmental Engineering	-	\$751
Computer Engineering	-	\$751
Industrial Engineering and Engineering Management	-	\$751
Undergraduate Program		
Undergraduate Program		
New students AY 2015-2016	\$6,084	\$510
	\$6,084 \$6,084	\$510 \$510
New students AY 2015-2016		
New students AY 2015-2016 Continuing students AY 2014-2015	\$6,084	\$510
New students AY 2015-2016  Continuing students AY 2014-2015  Continuing students AY 2013-2014	\$6,084 \$5,950	\$510 \$500
New students AY 2015-2016  Continuing students AY 2014-2015  Continuing students AY 2013-2014  Continuing students AY 2012-2013	\$6,084 \$5,950 \$5,650	\$510 \$500 \$470
New students AY 2015-2016  Continuing students AY 2014-2015  Continuing students AY 2013-2014  Continuing students AY 2012-2013  Continuing students AY 2011-2012	\$6,084 \$5,950 \$5,650 \$5,400	\$510 \$500 \$470 \$450
New students AY 2015-2016  Continuing students AY 2014-2015  Continuing students AY 2013-2014  Continuing students AY 2012-2013  Continuing students AY 2011-2012  Continuing students AY 2010-2011	\$6,084 \$5,950 \$5,650 \$5,400	\$510 \$500 \$470 \$450
New students AY 2015-2016 Continuing students AY 2014-2015 Continuing students AY 2013-2014 Continuing students AY 2012-2013 Continuing students AY 2011-2012 Continuing students AY 2010-2011  SCHOOL OF PHARMACY Undergraduate Program	\$6,084 \$5,950 \$5,650 \$5,400 \$5,250	\$510 \$500 \$470 \$450 \$438
New students AY 2015-2016  Continuing students AY 2014-2015  Continuing students AY 2013-2014  Continuing students AY 2012-2013  Continuing students AY 2011-2012  Continuing students AY 2010-2011  SCHOOL OF PHARMACY  Undergraduate Program  OTHER	\$6,084 \$5,950 \$5,650 \$5,400 \$5,250 \$9,196	\$510 \$500 \$470 \$450 \$438
New students AY 2015-2016 Continuing students AY 2014-2015 Continuing students AY 2013-2014 Continuing students AY 2012-2013 Continuing students AY 2011-2012 Continuing students AY 2010-2011  SCHOOL OF PHARMACY Undergraduate Program  OTHER Special Students	\$6,084 \$5,950 \$5,650 \$5,400 \$5,250	\$510 \$500 \$470 \$450 \$438
New students AY 2015-2016 Continuing students AY 2014-2015 Continuing students AY 2013-2014 Continuing students AY 2012-2013 Continuing students AY 2011-2012 Continuing students AY 2010-2011  SCHOOL OF PHARMACY Undergraduate Program  OTHER Special Students Doctoral Research Fees	\$6,084 \$5,950 \$5,650 \$5,400 \$5,250 \$9,196	\$510 \$500 \$470 \$450 \$438
New students AY 2015-2016 Continuing students AY 2014-2015 Continuing students AY 2013-2014 Continuing students AY 2012-2013 Continuing students AY 2011-2012 Continuing students AY 2010-2011  SCHOOL OF PHARMACY Undergraduate Program  OTHER Special Students	\$6,084 \$5,950 \$5,650 \$5,400 \$5,250 \$9,196 \$9,152	\$510 \$500 \$470 \$450 \$438
New students AY 2015-2016 Continuing students AY 2014-2015 Continuing students AY 2013-2014 Continuing students AY 2012-2013 Continuing students AY 2011-2012 Continuing students AY 2010-2011  SCHOOL OF PHARMACY Undergraduate Program  OTHER Special Students Doctoral Research Fees Sciences***	\$6,084 \$5,950 \$5,650 \$5,400 \$5,250 \$9,196	\$510 \$500 \$470 \$450 \$438

PROGRAM	ANNUAL TUITION
GILBERT AND ROSE-MARIE CHAGOURY SCHOOL OF MEDICINE	
M.D. Program	
New students AY 2015-2016	\$28,704
Continuing students AY 2014-2015	\$28,704
Continuing students AY 2013-2012	\$27,600
Continuing students AY 2012-2013	\$26,250
Continuing students AY 2011-2012	\$25,235
Continuing students AY 2010-2011	\$24,500
Continuing students AY 2009-2010	\$23,500
SCHOOL OF PHARMACY	
Doctor of Pharmacy - Pharm.D.	\$22,470

Exchange rate: 1 US Dollar = Lebanese Pounds 1,507.50

 <sup>(\*) 12</sup> or more credit hours per term
 (\*\*) Graduate Programs per credit
 (\*\*\*) Research Doctoral fees are offered to PhD candidates of other universities using the LAU labs.

### STUDENT HOUSING | FALL 2015

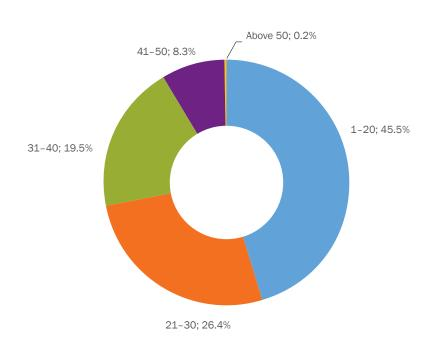
	Number of Rooms	Occupancy	Capacity
RESIDENCE HALL FOR FEMALES			
Beirut campus			
Orme Gray Residence Hall	39	73	76
Sam's Off -Campus Facility	22	50	50
Byblos campus			
Residence Hall Byblos - Dorm B	55	105	105
Residence Hall Byblos - Maatouk	28	50	53
Residence Hall Byblos – Nacouzi (LAU-sponsored)	28	26	52
Residence Hall Byblos – Rest Residence (LAU-sponsored)	21	35	40
RESIDENCE HALL FOR MALES			
Beirut campus			
Capital Suites	19	43	41
Sam's Off -Campus Facility	4	17	17
for Females			
Byblos campus			
Residence Hall Byblos – Dorm B	53	84	102
Residence Hall Byblos – Dorm C	24	35	46
Residence Hall Byblos – Nacouzi (LAU-sponsored)	10	17	19
Residence Hall Byblos – Rest Residence (LAU-sponsored)	12	21	23

Average Housing Fees per Year AY 2015-2016				
	Beirut campus	Byblos campus	University wide	
Single Room	\$8,820	\$6,193	\$7,506	
Shared Room	\$5,838	\$4,071	\$4,955	

### CLASS SIZE | FALL 2015

Schedule Type	1 - 20	21 - 30	31 - 40	41 - 50	Above 50
Lab	217	42	4	1	-
Language	56	200	2	151	-
Lecture	374	203	339	-	4
Seminar	6	6	-	-	-
Studio	181	34	13	1	-
Total	834	485	358	153	4

#### **CLASS SIZE**



## LIBRARY AND OTHER INFORMATION RESOURCES ACADEMIC YEAR 2014-2015

#### **AFFILIATIONS:**

The Lebanese American University maintains library affiliations with local, regional and international associations and organizations. These include:

- > The Lebanese Library Association, since 1995;
- > The American Library Association, since 1985;
- > American International Consortium of Academic Libraries (AMICAL), since 2004; AMICAL is an international consortium of American-model, liberal arts institutions of higher learning. Our mission is to advance learning, teaching and research through the collaborative development of library and information services and curricular resources at member institutions;
- > Lebanese Academic Library Consortium (LALC), since 2002 (four private institutions the American University of Beirut, the Lebanese American University, Notre-Dame University and the University of Balamand—initially established the Lebanese Academic Library Consortium (LALC), the first library consortium in Lebanon aimed at cooperating in subscriptions to one or more online resources, and have since been joined by Université Saint-Esprit de Kaslik, University Saint Joseph, Beirut Arab University and Haigazian University);
- > The Lebanese Interlibrary Loan/Document Delivery Services consortium (LIDS), since 2007 (established by LAU in cooperation with Kaslik University, Notre Dame University and University of Balamand, and recently joined by the United Nations Economic and Social Commission for Western Asia Commission of Lebanon (ESCWA), Haigazian University, Middle East University, Beirut Arab University, American University of Beirut and Banque Du Liban or Lebanese Central Bank);
- > OCLC, since 2008 (a non-profit library service and research worldwide organization in which almost 25,900 libraries, archives and museums in 170 countries are members.); thanks to a Libraries Very Interested in Sharing (LVIS) agreement signed through OCLC, LAU libraries can now share resources with more than 4000 libraries around the world for free).

Library and Other Information Resources			
EXPENDITURES / FTE STUDENT			
Materials	\$255.08		
Salaries & Wages	\$218.27		
Other Operating	\$45.33		
COLLECTIONS			
Total print volumes	517,668		
Electronic books	161,753		
Print/microform serial subscriptions (title number)	663		
Print/microform serial subscriptions (volume number)	58,039		
Full-text electronic journals	64,335		
Microforms - Byblos Campus	12 titles in 150 reals		
Total media materials	15,409		
PERSONNEL (FTE)			
Librarians - Beirut Campus	9.0		
Librarians - Byblos Campus	6.0		
Other Personnel – Beirut Campus	13.0		
Other Personnel – Byblos Campus	7.0		
LIBRARY INSTRUCTION			
Total Sessions - Beirut Campus	15		
Total Sessions - Byblos Campus	44		
Total Attendance - Beirut Campus	101		
Total Attendance - Byblos Campus	450		

Library and Other Information Resources	
REFERENCE AND RESERVES	
In-person reference questions/day	50
Virtual reference questions/day	439
E-reserves: courses supported	593
E-reserves: items on e-reserve	8,469
CIRCULATION (DOES NOT INCLUDE RESERVES)	
Total/FTE student	17.80
Total number of online searches/FTE	58.80
Annual basis: Number of hits to library website	457,376
Semester basis: Number of hits to library website	182,950
Student borrowing through consortia or contracts	0.32
AVAILABILITY / ATTENDANCE	
Hours of operation/week - Beirut campus	97.5 hours
Hours of operation/week - Byblos campus	88 hours
Gate counts/year - Beirut campus	534,950
Gate counts/year - Byblos campus	406,865
URL of Information Literacy Reports	libguides.lau.edu.lb

# INFORMATION TECHNOLOGY RESOURCES ACADEMIC YEAR 2014-2015

Information Technology Resources	
COURSE MANAGEMENT SYSTEM	
Number of classes using the system	1,147
Number of students (having seats) on system	31,438
BANDWIDTH	
On-Campus Network	10 Gbps
Off-Campus Access - Commodity Internet	270 Mbps
Wireless Protocol(s)	802.11 b/g/n
NETWORK	
Percent of residence halls connected to network	
Wired	100%
Wireless	100%
Percent of classrooms connected to network	
Wired	100%
Wireless	100%
Public wireless ports	5,400
Public computers connected to network	1,231
Public computers connected to network in libraries	304
MULTIMEDIA CLASSROOMS (PERCENT)	
Beirut campus	100%
Byblos campus	100%
SMART CLASSROOMS	
Beirut campus	77
Byblos campus	70
New York campus	10
PUBLIC COMPUTERS	
Beirut campus	577
Byblos campus	654
IT PERSONNEL (FTE)	
Beirut campus	32.0
Byblos campus	11.0

Software Systems and Versions	
Students	Banner 8.5.x
Finances	E-business Suite v 12.1.3
Human Resources	E-business Suite v 12.1.3
Advancement	Raiser's edge 7.92
Library	Olib 9 SP6, Ereserve 5.6, Print Management Plus 8.0, Annahar
Portfolio management	Internally developped for the school of Pharmacy
Interactive Video Conferencing	Hitachi StarBoard

### **STUDENT CLUBS**

Clubs are initiated and organized by students, for students, and focus on a wide range of interests including academic majors, culture, sports, human rights and the arts. They provide students with opportunities to engage in extracurricular pursuits and hobbies and to establish diverse relationships, thereby contributing to LAU's goal of developing the whole person.

Beirut Campus	Byblos Campus
Accounting Club	American Society of Mechanical Engineers Club (ASME)
Animal Care Club	Architecture & Design Club
Armenian Club	Armenian Club
Astronomy Club	Arts Club
Civic Welfare Club	Association for Computer Machinery Club (ACM)
Debate Club	Astronomy Club
Entrepreneurship Club	CHESS Club
Event Organization Club	Civic Welfare Club
Finance Club	Civil Engineering Club (ASCE)
Fitness Club	Consulting Club
Football Fan Club	Dance Club
Hiking & Camping Club	Discovery 4 Views Club
Hospitality Club	Economics Club
Human Rights Club	Engineers Without Borders (EWB)
I in Ethics Club	Environmental Club
International Affairs Club	Extreme Club
Music Club	First Responder Club
Nutrition Club	Gamers Universe
Palestinian Cultural Club	IEEE-Student Branch
Photography Club	IIE(Institude of Industrial Engineers) Club
Pre-Med Club	International Affairs Club
Red Cross Club	International Students' Association
Safety Awareness Club	Maths Club
Saudi Arabia Cultural Club	Medical Students Association (MSA)- Byblos Club
Social Work Club	Music Club
Syrian Cultural Club	NAPHAS Club

Beirut Campus	Byblos Campus
UNESCO Club	Nursing Club
Psychology Club	Nutrition Club
IT Club	Palestinian Club
Intersectional Feminist	Photography Club
Environment Club	Pioneers of Hope
Saudi Arabian Cultural Club	Premed Society
Romanian Club	Psychology Club
Japanese Group	Robotics Club
Brazilian Club	ROTARACT Club
	Safety Awareness Club
	SMS ( Social Medicine Society) Club
	Social-Campus Life Club
	Volunteering Club

### **CENTERS AND INSTITUTES**

The Lebanese American University boasts a total of 15 specialized centers and institutes, offering vast opportunities for research and training. These centers and institutes hold conferences, workshops, seminars and community outreach programs throughout the year, providing specialized knowledge, training and access to information and resources to students, researchers, faculty and professionals around the globe.

Centers and Institutes
Center for Lebanese Heritage
CISCO Institute
Institute for Banking & Finance
Institute for Human Genetics
Institute of Human Resources
Institute for Migration Studies
Institute for Social Justice and Conflict Resolution
Institute for Women's Studies in the Arab World
Institute of Family and Entrepreneurial Business
Institute of Hospitality & Tourism Management Studies
Institute of Islamic Art and Architecture
Software Institute
Summer Institute for Intensive Arabic Language & Culture
Teacher Training Institute
Urban Planning Institute